# AMGPSU-I48-P480 INDUSTRIAL DIN-RAIL 480W POWER SUPPLY



### Industrial Power Solutions

AMG's industrial DIN-Rail 480W power supplies provide reliable power for AMG PoE based products and ensure stable equipment operation over a wide temperature range. They are suitable for all AMG PoE products (depending on voltage).











[ AMGPSU-I48-P480 ]

#### / OVERVIEW

Designed in an ultra slim, robust DIN rail housing, the AMGPSU-I48-P480 series industrial power supplies are ideally suited for powering AMG PoE Ethernet equipment. Its wide operating temperature range ensures reliable operation in harsh environments.

Available in a 48-55V output version ensures the power supply is suitable for any PoE requirement.

The power supply offers a high level of stability and immunity to noise and a low ripple for best in class performance.

Compliant to the international IEC62368 standards for EMC and are safety approved to IEC/EN61000-4, CISPR32, EN55032, UL508, IEC62368 and EN62368.

A wide voltage input range that features dual-use inputs for both DC and AC voltages that support  $85-264V_{AC}$  or  $120-370V_{DC}$  ensures the widest possible site support.

A range of other output power levels are available within the AMGPSU product range.

#### / FEATURES

- Ultra slim size ideal for confined spaces, including camera poles and roadside cabinets
- -30°C to +70°C temperature maintains performance in harsh conditions
- DIN rail mountable quick to install and remove for maintenance
- High efficiency up to 94% typical
- Universal  $85-264V_{AC}$  or  $120-370V_{DC}$  input range
- Output short circuit, over-current and over-voltage protection included as standard
- High I/O isolation test voltage up to 3000V<sub>AC</sub>
- Built-in active Power Factor Correction (PFC) function
- 125% peak load output for 3 seconds
- EN62368 & UL safety approved
- AMG 3 Year Support Warranty



# Specifications.

## Input.

Characteristics	Operating Conditions	Min.	Typ.	Max.	Unit
Input Voltage Range	AC Input	85	-	264	VAC
	DC Input	120	-	370	VDC
Input Frequency		47	-	63	Hz
Input Current	115VAC	-	-	5	A
	230VAC	-	-	2.5	
Inrush Current	115VAC Cold Start	-	20	-	
	230VAC Cold Start	-	40	-	
Power Factor	115VAC	-	0.99	-	_
	230VAC	-	0.95	-	
Leakage Current	264VAC		<0.8mA		
Connector		3	3-Way Screw Terminal		

#### Output.

Characteristics	Operating Conditions	Min.	Тур.	Max.	Unit	
Output Voltage Accuracy	Full Load Range	-	±1	-	-	
Line Regulation	Rated Load	-	±0.5	-	- %	
Load Regulation	0% - 100% Load	-	±1	-		
Output Ripple & Noise*	20MHz Bandwidth (peak-to-peak value)	-	-	120	mV	
Stand-by Power Consump.		- 2 -		-	W	
Short Circuit Protection	Recovery time <10s after the short circuit disappears	Hiccup, Continuous, Self-Recovery				
Over-Current Protection	230VAC Rated Load, Normal/High Temp	110%-150% lo, Hiccup, Self-Recovery				
	230VAC Rated Load, Low Temp	≥105% Full Load After Derating, Self-Recovery				
Over-Voltage Protection		56-60V (Output Voltage Turn Off, Self-Recovery)				
Over-Temperature Protect	230VAC, 100% Load	60	-	90	°C	
Minimum Load		0	-	-	%	
Start-up Delay Time	230VAC	-	300	1000	ms	
Hold-up Time		16	22	-	ms	
DC OK Relay Output	Normally Closed (Open With DC Fault)	30VDC @ 1A Max				
Connector		5-Way Screw Terminal				
Note: *The "tip and barrel method" is used for	ripple and noise test, output parallel 47μF electrolytic capacitor and 0.1μF	ceramic capa	citor.			



# Specifications.

#### General.

Characteristic	S	Operating Conditions	Min.	Тур.	Max.	Unit
Isolation Test	Input-Earth	Electric Strength Test for 1 min., (leakage current <15mA)	2000	-	-	VAC
	Input-Output		3000	-	-	
	Output-Earth		500	-	-	
Insulation Resistance	Input-Earth	At 500 VDC	100	-	-	
	Input-Output		100	-	-	ΜΩ
	Output-Earth		100	-	-	
Operating Temperature			-30	-	+70	°C
Storage Temperature			-40	-	+85	
Operating Humidity		Non-Condensing	20	-	90	%RH
Storage Humidity			10	-	95	
Switching Fed	quency		- 100 -		kHz	
Operating Ter Power Deratin	•	+50°C to +70°C	2.5 9		%/°C	
Input Voltage Derating		85VAC to 100VAC	1	-	-	%/VAC
Safety Standa	rd		IEC/EN/UL62368 UL61010, UL508			
Safety Class			Class I			
MTBF MIL-HDBK-217F @ 25°C			>300,00	00 hours		

#### Mechanical.

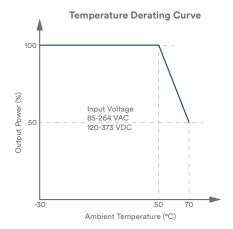
Case Material	Aluminium	
Dimensions	125 × 48 × 132 mm (4.92 × 1.89 × 5.20 in) (H x W x D)	
Weight	0.98 Kg	
Cooling	Free Air Convection	

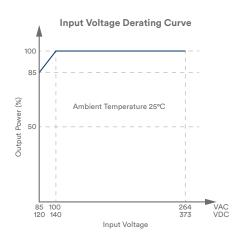
#### Regulatory.

togulator).				
Emissions	CE	CISPR32/EN55032 Class B		
	RE	CISPR32/EN55032 Class B		
	Harmonic Current	IEC/EN61000-3-2 Class A & Class D		
Immunity	ESD	IEC/EN 61000-4-2 (Contact ±6KV / Air ±8KV)		
	RS	IEC/EN 61000-4-3 (10V/m)		
	EFT	IEC/EN 61000-4-4 (±2KV)		
	Surge	IEC/EN 61000-4-5 (Line - Line ±2KV, Line - GND ±4KV)		
	CS	IEC/EN 61000-4-6 (10V r.m.s)		
	Voltage Dips, Short Interruptions and Voltage Variations Immunity	IEC/EN 61000-4-11 (0%, 70%)		

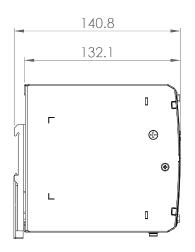


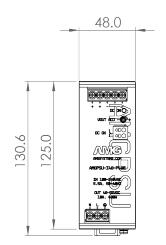
## Product Characteristic Curve.

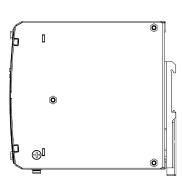




## Product Dimensions.







## Part Numbers.

#### **480W Industrial DIN-Rail Power Supplies**

AMGPSU-I48-P480

Industrial DIN Rail Power Supply, 48V Nominal Output (48-55V Adjustable), 480W (10A)

### Notes.

Unless otherwise specified, parameters in this datasheet were measured under the conditions of Ta=25°C. humidity <75% RH with nominal input voltage and rated output load.

In a continuing effort to improve and advance technology, product specifications are subject to change without notice. Please visit www.amgsystems.com for the latest product specifications.

